


## THE DANISH NATIONAL BIOBANK

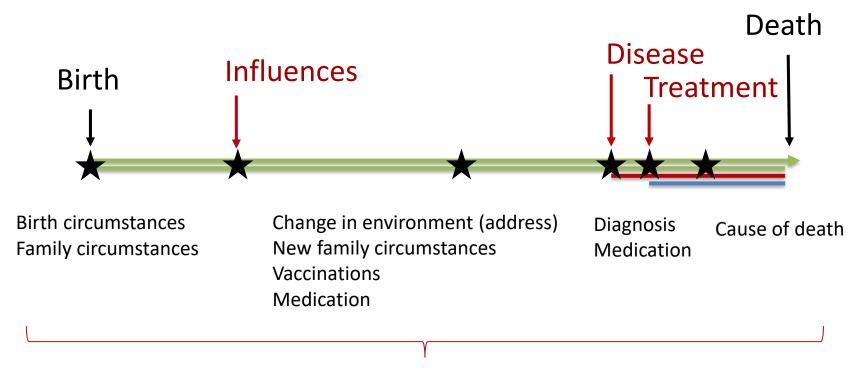




### The biobank research potential



# From Cradle to Grave Disease migration through generations



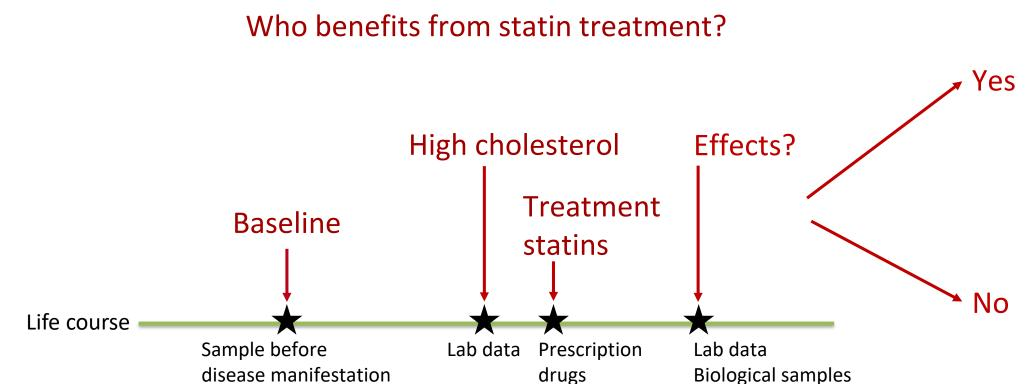
Unique Danish register data linked by Personal Identity Number




Biological samples (biomarkers, genetics, functional studies)

### The biobank research potential

#### DANMARKS NATIONALE **BIOBANK**





### >12 million biological samples in store

-and growing by 1 million per year

#### **COVID-19 samples**

Testce	nter D	anmar	k:
		aiiiiai	

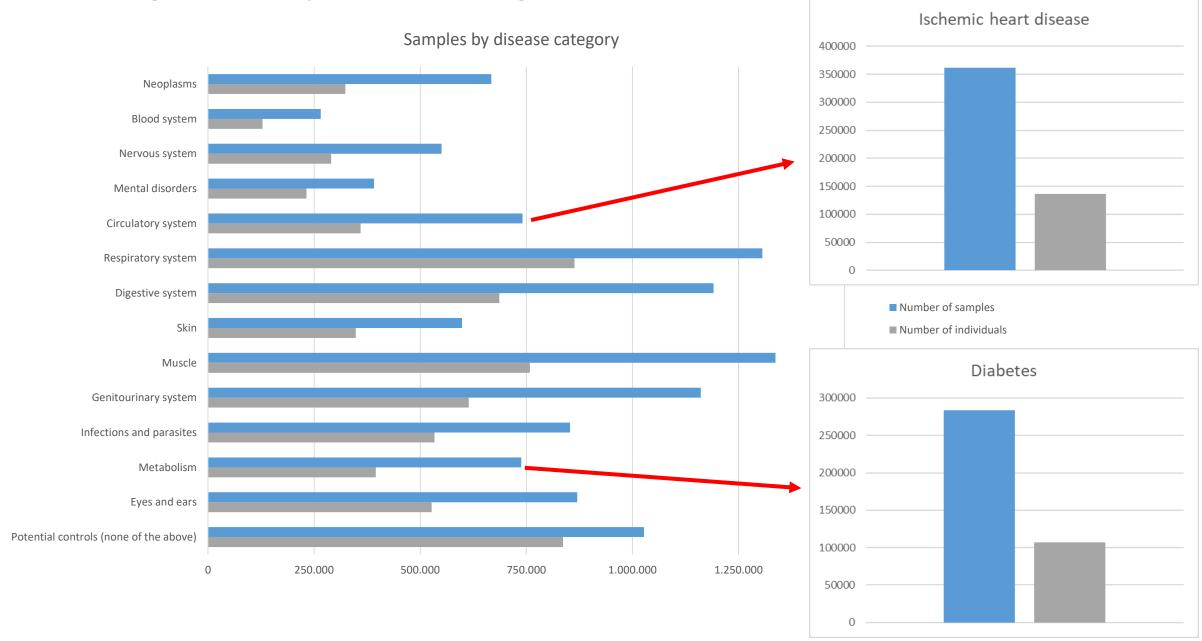
Throat swab	1.225.755	202.308
Blood samples	30.974	1352
Other samples:		COVID-19+
DNA		10.070
Plasma		22.025
Serum		15.429

Total samples

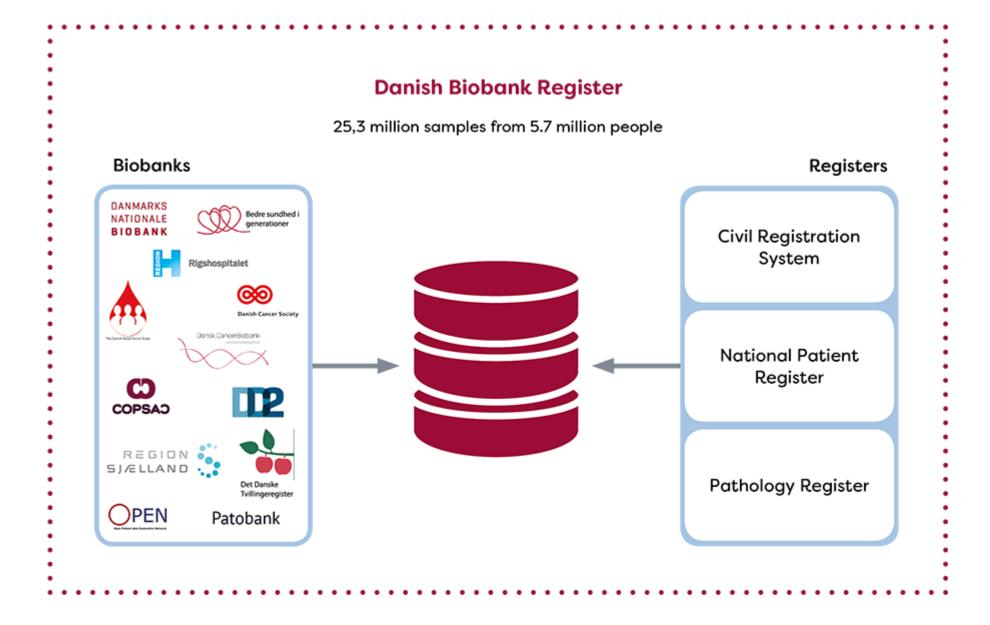
COVID-19+

Biological samples in the Danish National Biobank	Samples	Individuals
Serum	3.317.536	951.521
Dried blood spot samples	2.565.821	2.091.587
Plasma	1.488.350	442.752
Whole blood	830.524	320.872
DNA	678.237	451.455
Buffy Coat	346.033	126.527
Urine	320.456	126.054
Saliva	90.407	42.554
Red blood cells	85.349	41.738
Amniotic fluid	66.407	56.505
Cord Blood Mononuclear Cells	65.032	65.032
Proteins extracted from DBS	39.168	38.979
Spinal fluid	28.596	16.498
Samples derived from swabs	25.856	20.745
DNA from feaces	18.900	18.900
Peripheral Blood Mononuclear Cells (PBMC)	12.980	1.023
Tape Stripping	6.301	629
Skin swab	4.066	688
Placenta Biopsy	3.026	820
Hair	2.851	1.088
RNA	1.746	620
Throat virus	1.415	1.004
Throat bacteria	1.413	1.003
Breast milk	1.223	607
Biopsy	1.008	558
EDTA Stem Cells	667	198
SAM (Synthetic Absorptive Matrix)	666	333
Faeces	568	280
Airway virus	426	227
Nasal Scrape	318	317

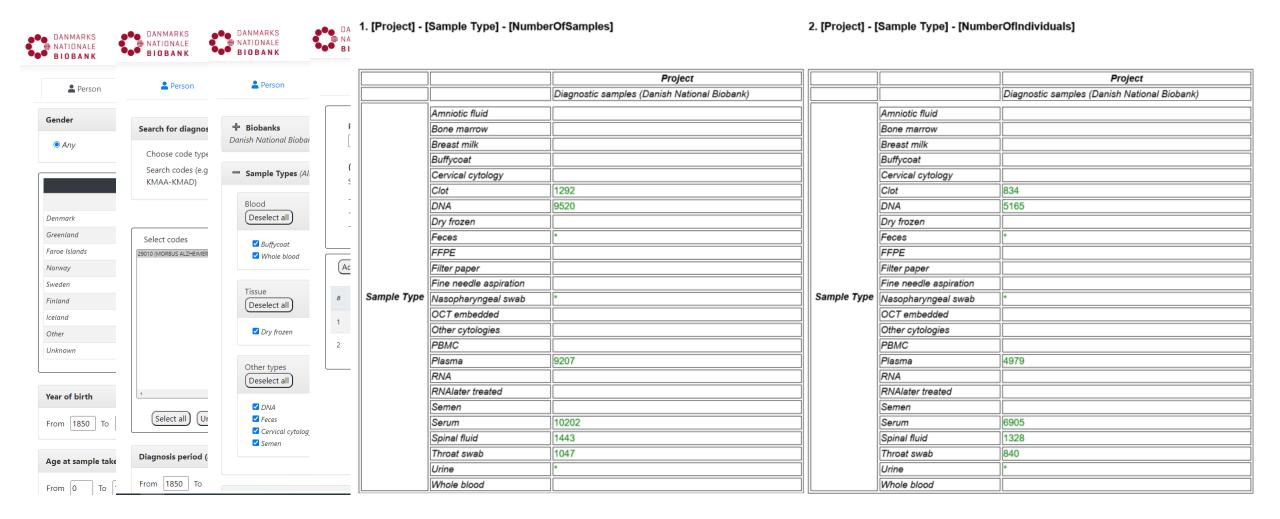
### Own biological samples and diagnosis



### The Danish Biobank Register

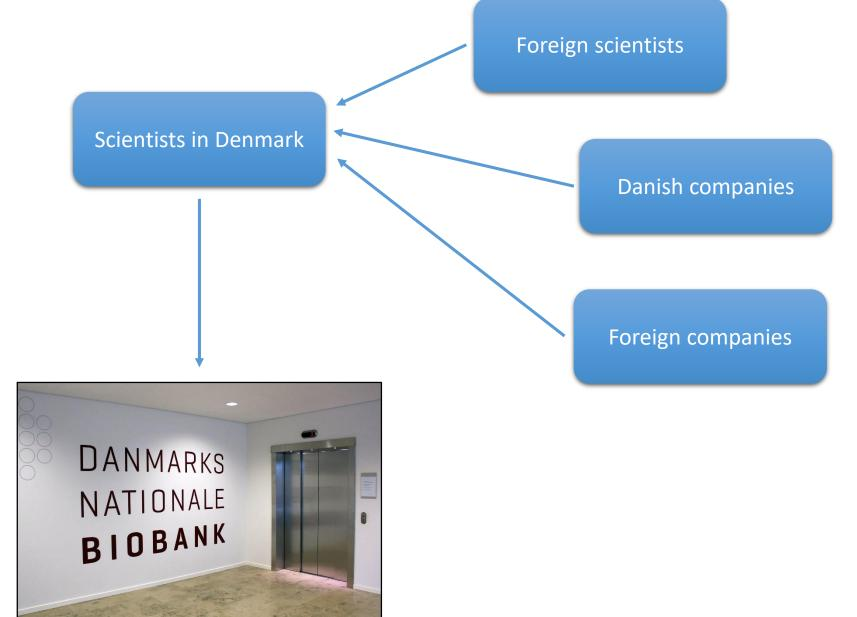


#### Alzheimer's disease (ICD8:29010, ICD10:DF00, DG30)



Who can gain access?

DANMARKS NATIONALE **BIOBANK** 



Who can gain access? Scientists in Denmark Data controller Two reasons for this: Data processor 1) The Danish society benefits from the great resource the dry and wet data 2) Sensitive data stays in Denmark – the controller must secure everything is handled correctly and according to

Danish law

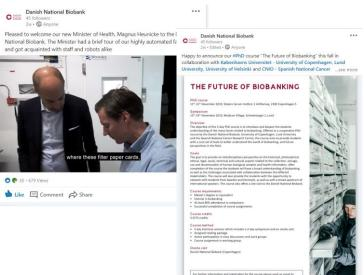
DANMARKS NATIONALE BIOBANK

#### Communication







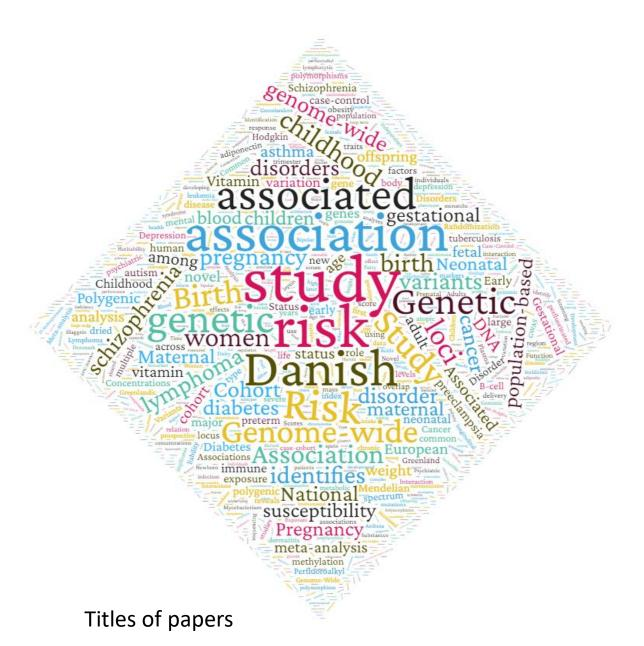


# Podcast for researchers



### 375 publications (2020) average impact factor 9,7





**Journals** 



## www.danishnationalbiobank.com



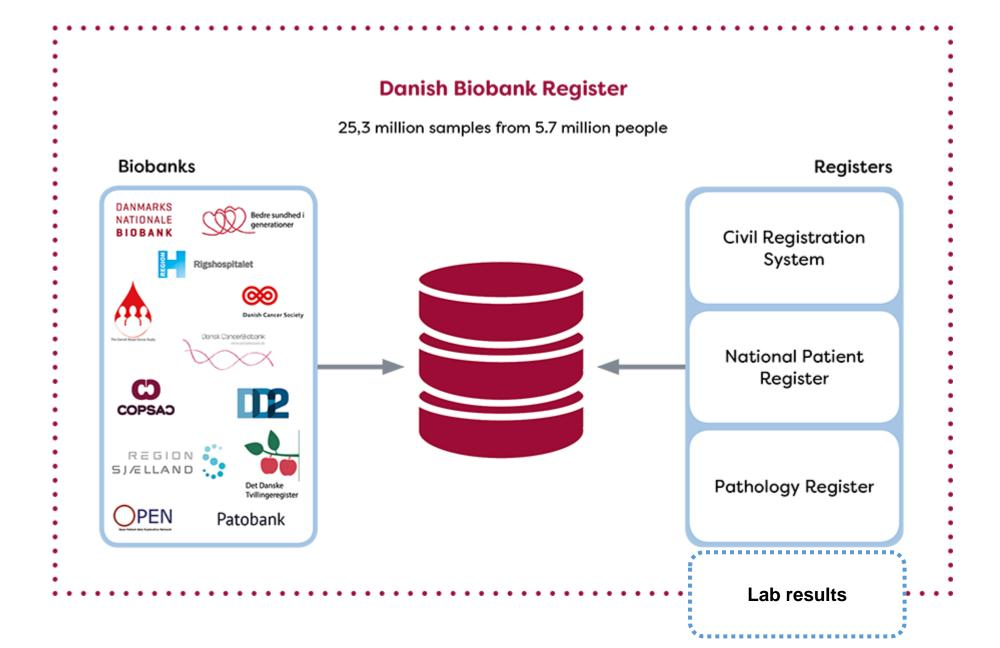
Main sponsors

Uddannelses- og
Forskningsministeriet

novo nordisk fonden



#### The Danish Biobank Register – new initiatives



#### Lab Results Register

The Laboratory Results Database Nationwide 89 labs Estimated > 1,000,000,000 results



		4
	nama	COLINE
COUE	Halle	count

NPU03230 P—Kalium-ion; stofk. = ? mmol/L	45,361,842
NPU03429 P—Natrium-ion; stofk. = ? mmol/L	44,974,530
NPU02319 B—Hæmoglobin(Fe); stofk. = ? mmol/L	44,039,825
NPU02593 B—Leukocytter; antalk. = ? x 10 <sup>9</sup> /L	39,190,374
NPU19651 P—Alanintransaminase; kat.k.(IFCC 2002) = ? U/L	38,719,016
NPU19748 P—C-reaktivt protein; massek. = ? mg/L	35,995,222
<b>NPU18016</b> P—Creatininium; stofk. = ? μmol/L	34,493,035
NPU27783 P—Basisk phosphatase; kat.k.(37 °C; proc.) = ? U/L	33,726,472
NPU03568 B—Thrombocytter; antalk. = ? x 10 <sup>9</sup> /L	33,279,989
NPU19673 P—Albumin; massek.(proc.) = ? g/L	28,724,226
NPU03577 P—Thyrotropin; arb.stofk.=? x 10 <sup>-3</sup> IU/L	23,545,661
<b>NPU01370</b> P—Bilirubiner; stofk. = ? μmol/L	23,414,712